STAAH

STAAH %

How to connect to Airbnb

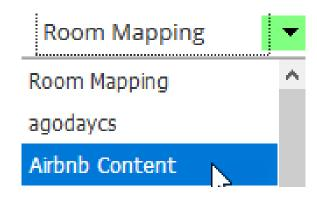
Where to enable connection?

Login to Instant extranet > Instant > Channel Mapping

	RTDIRECT
Availability	
Rates	
Bookings	
Bulk Update	
Rate Plans	
Channel Password	
Channel Mapping	

Select Airbnb Content

Click on drop down arrow and select Airbnb Content



Airbnb Content Mapping page

- > You will see all available room types that can be mapped
- Select the one that you want to connect with Airbnb
- Click on Airbnb link

Airbnb Content 🔻		
Rooms	MLOS	Channel Room Type
Room by the Park TEST	1	% Inventory Update :

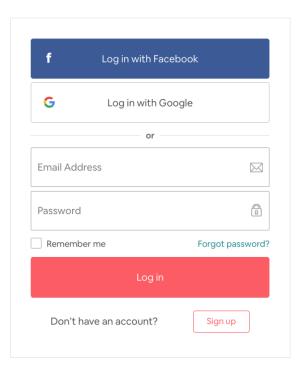
Airbnb wizard

- > You will be diverted to Airbnb wizard
- > For first time connection with Airbnb via STAAH channel manager
- Click on link to get connected with Airbnb
- To add subsequent listing with multiple STAAH listings but single Airbnb account refer to slide 19

SETUP		OOM & RATE INFO	AVAILABILITY AND BOOKING	RULE
	l	Click here to get c	onnected with Airbnb 🚫 airbn	Ь
		Host Token Num	iber *	Generate

Airbnb Login page

- > You will be diverted to Airbnb login page
- > For existing hosts, login as per normal and skip to slide 9
- > For new hosts without an Airbnb account, sign up



Complete your Airbnb host profile

After you sign up, you need to complete your Airbnb host profile.

Host profile setup recommendations:

Airbnb users are required to have a profile, which other users will take into account when they make their decisions on whose place to book. Even if the rest of your Airbnb listings look fabulous, without an awesome host profile, it's unlikely you'll see the bookings roll in.

A welcoming, trust-inspiring profile can make all the difference when it comes to attracting Airbnb guests. This is how Airbnb stands out amongst the crowd.

Tips to complete your Airbnb host profile

First Name: Put the name of the main contact followed by the property name (recommended) or simply the property name.

Last Name: This won't be displayed publicly. You can put the name of the city your property is located in.

Birthday: Enter the birthday of the GM or reservation manager.

Email: Enter the email address where you want all correspondence to go. This must be the email address from which you respond to messages. If your preferred email address is associated with an existing Airbnb account, be sure to remove your email address from that account before attempting to add it to your new, STAAH-connected account.

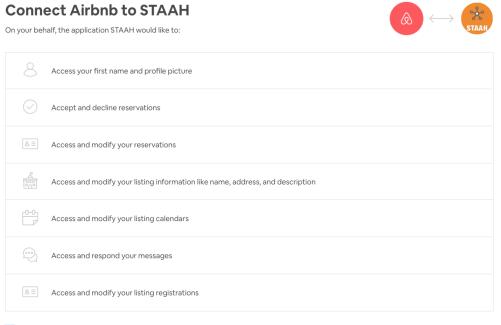
Phone number: This must be a landline or mobile phone that you have access to, since it will be used for verification. It cannot be an answering service.

Profile picture: Put a picture of the GM (recommended), reception staff or simply the logo of your property. Do you have an office dog? Show them off too!

Describe yourself: Opportunity to describe your property and its philosophy and why you think guests will have a great stay.

Accept Airbnb Terms of Service

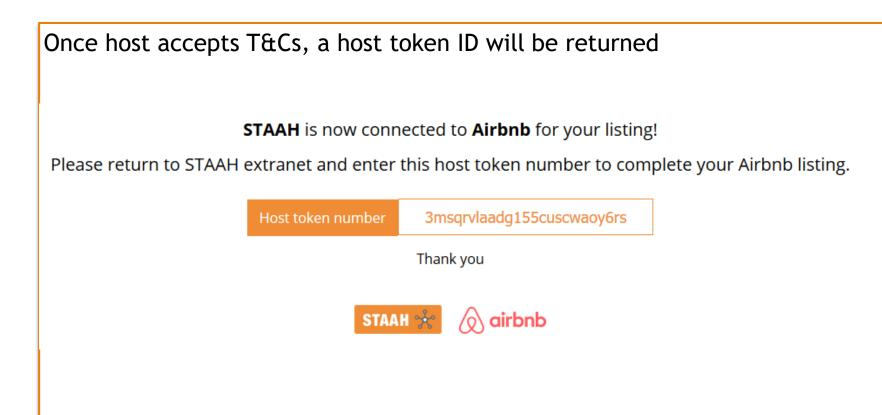
- > After you login/ signup, you will be redirected to the authorisation screen
- Fick 'I agree' then click 'Allow'



✓ I agree to the Airbnb Additional Terms of Service.

Allow Deny

Host Token ID / Number



Return back to STAAH Airbnb wizard

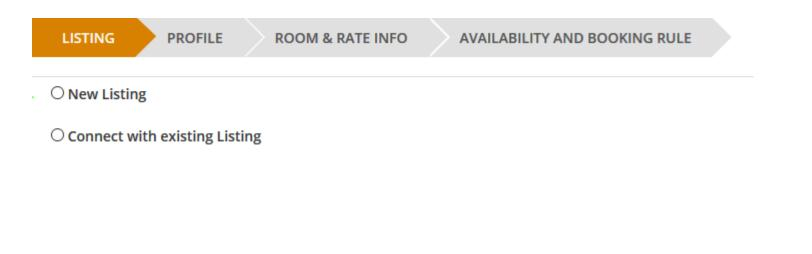
- Use the 'Alt' and 'tab' key on keyboard to return to wizard page. Press and hold the 'Alt' key, then press the 'tab' key. A window appears that displays each of the open progams on your computer. Press the 'tab' key whilst holding down the 'Alt' key and move to the wizard page.
- > Enter host token number and click on 'Generate'

<u>C</u>	lick here to get connected with Airbnb 🖉 🔗 air	bnb
	Host Token Number *	
	3msqrvlaadg155cuscwaoy6rs	Generate
	Client Host ID : ******	Next

- > Once host ID is generated, click on Next
- > You will be diverted to Listing page

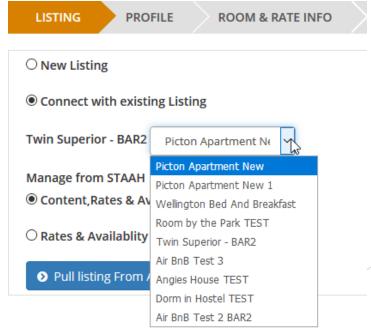
Listing

- > You will see option to either:
- Create New Listing OR Connect with Existing Listing
- If you already have a listing on Airbnb, you can choose to sync rates and availability only and continue to manage content via Airbnb extranet
- Select appropriate option



Connect to Existing Listing

- > STAAH will pull in all available listings from your Airbnb account
- Select the listing you want to connect with (drop down box)
- > Select preferred option on how you want to manage listing via STAAH
- You can either sync ALL (Content, Rates & Availability) or Sync Rates & Availability
- Click on 'Pull Listing From Airbnb' button



Please do not close browser

> Whilst content is being pulled from Airbnb, please do not close browser

LISTING PROFILE ROOM & RATE INFO	AVAILABILITY AND BOOKING RULE
O New Listing	
Connect with existing Listing	Please do not close browser. Fetching content from Airbnb.
Twin Superior - BAR2 Twin Superior - BAR: ~	
Manage from STAAH	
O Content,Rates & Availablity [Sync All]	
Rates & Availablity [Sync Rate and Availability]	CONDING D
A Pull listing From Airhob	

Airbnb Listing Expectations

 You <u>MUST</u> meet Airbnb listing expectations especially with regards to images. Otherwise Airbnb will reject your listings.

Requirements:

- Headline (min 8 characters)
- Property and unique room descriptions (min 50 characters)
- High quality images (min 7 images in JPEG format, min 800 x 500)
- Room and property features min (5 amenities)

Error

- If you do not meet requirements for images, Airbnb will return an error. You need to login to Airbnb extranet to correct error or load more images/update images to the correct requirements
- > Once actioned, you will need to start the process again
- Example of error pertaining to images

Listing		
nect with	Х	
uperior -	The listing cannot be connected due to the following reasons: The listing does not have enough photos. The minimum is 7 photos. Please go to Airbnb to fix these issues.	l
e from ST	TAAH	
ent,Rates	s & Availablity [Sync All]	
s & Availa	ablity [Sync Rate and Availability]	
ıll listing F	rom Airbnb	

Property Type Group Error

LISTING PROFILE ROOM & RATE INFO	AVAILABILITY AND BOOKING RULE
 New Listing Connect with existing Listing 	X
Room 2 Bellrock Lodge Russel	Please set up Property Type Group on Airbnb.
Manage from STAAH	

- Where to fix this in Airbnb extranet?
- Login to Airbnb extranet > Click on Listing > Rooms & guest Edit > Update Property Type

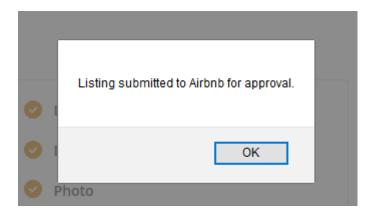
The space

Add details about what the space guests will have is like.

Which is most like your place?	
Bed and breakfast	~
Property type	
Bed and breakfast	~
Bed and breakfasts are professional hospitality businesses that lives on the property.	offer breakfast for guests. A host usually

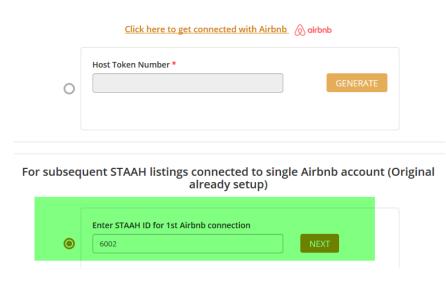
Successful

> Below message is returned when listing is submitted successfully



For subsequent STAAH listings connected to Airbnb account

- > For property with multiple STAAH listings but single Airbnb account
- > Parent/ first property connection is already established in STAAH
- > To add subsequent listings
- > Enter the STAAH ID for the parent listing (With Airbnb connection established)



Double authentication

To ensure correct parent listing is selected, need to confirm STAAH username for the parent STAAH listing

For subseq	uent STAAH listings connected to sing already setup)	le Airbnb a	iccount (O	riginal
	Enter STAAH ID for 1st Airbnb connection	NEXT		
۲	Enter STAAH username for patel mukesh2103	NEXT	RESET	

Once validated and matching, you will be diverted to the usual setup page. Proceed with mapping as per normal

LISTING	PROFILE	ROOM & RATE INFO	AVAILABILITY AND BOOKING RULE	
O New Listi	ng			
Connect (with existing Lis	sting		

Wizard - New Listings

New Listing

- There are 3 tabs to complete Profile, Room & Rates Info and Availability and Booking Rule
- Where information is already available in extranet, these will be autopopulated in fields
- Images property has to load via the form. We are still enhancing this criteria to validate image size/ quality is as required

IMPORTANT: Please do not close window. You must click on NEXT to move to next tab

Content

- Description: You need to describe your property and what's unique about it. Try to write your Airbnb description as though you're describing your property to a friend you'll capture an informal yet excited tone that will draw your reader in. Just keep it consistent throughout.
- Images: High resolution photos look best, we recommend 4200 x 2700 px @300dpi.
 Properties with 15 or more photos tend to perform better and Airbnb guests are not only looking for photos of the listing, but of the neighbourhood and local attractions.

Do not put watermarks, logos or text on top of your images.

Property: 10 or more pictures Room Type: 5 or more pictures including at least 1 picture of the bathroom

You will have the opportunity to write captions for your images by filling in the "Image Label" section in STAAH.

Cancellation Policies

Don't forget to choose your cancellation policies. Please note that your fee will vary depending on the policy you choose to apply (see below for more details).

Airbnb's cancellation policies:

3% host fees for following cancellation policies:

- Flexible: full refund 1 day prior to arrival (non-refundable if cancelled on day of check-in

- Moderate: full refund 5 days prior to arrival (non-refundable if cancelled within 5 days

- Strict: 50% refund up to 1 week before arrival (non-refundable if cancelled within 7 days)

With those 3 cancellation policies, you get paid 24h after the guests' check-in

Cancellation Policies cont.

5% host fees for following cancellation policies:

- Super strict 30: 50% refund up to 30 days prior to arrival
- Super strict 60: 50% refund up to 60 days prior to arrival
- With those 2 cancellation policies, you get paid respectively 30 and 60 days prior to arrival

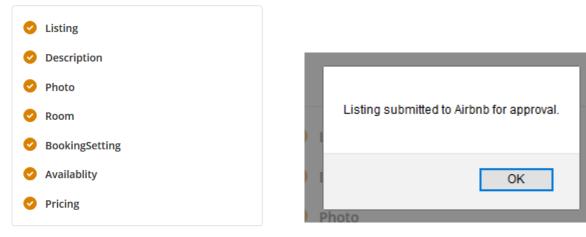
Wizard - Connecting with Existing Listing

- > You will still be diverted to Wizard. You need to go through each tab. Where information is missing, you are required to complete
- When you click on NEXT, if there is any information missing, an error message will be returned.

IMPORTANT: Please do not close window. You must click on NEXT to move to next tab

Finished?

- > If all information processed successfully, the 'Finish' page will look like below.
- Click on FINISH
- > Wait for confirmation message
- Inform designated STAAH support team member that you have completed mapping





Status of listing

In STAAH channel mapping, the status will remain as 'Ready for Review' until Airbnb approves listing. Please allow up to 24 hours. Airbnb will confirm via email.

	1	27741149	1	96	AirBnB	READY FOR REVIEW
☑ Twin Superior - BAR2	I	Inventory Update : 🗹			Alibiib	READT FOR REVIEW

> In Airbnb extranet, the sync status for listing will be 'In Review' until approved.



Airbnb will now approve your listing

- > The status in STAAH mapping page will change to 'Approved' when approved
- > The Bookable switch allows property to 'Unlist' a listing on Airbnb and List when ready
- The Delete option will completely remove mapping in channel manager and delete listing from Airbnb
- > Once approved, Listing is automatically published on Airbnb

Air BnB Testing BAR2	1	28445936 1 % Inventory Update : ☑	AirBnB	APPROVED	$oldsymbol{\mathcal{C}}$ Sync All	Bookable	

Listing rejected

- > It is possible for Airbnb to 'Reject' a listing. Usually it is because listing requirements are not met
- > The status in STAAH mapping page will show as 'Rejected'
- Hover over the status to see reason
- > Where possible, please fix issue and you will need to resubmit listing again

Rooms	MLOS	Channel Room Type
🗹 Oceanview Ensuite	1	1 % Airbnb REJECTERS Inventory Update : Please remove watermarks from the photos (i.e. first main photo)

Need further assistance?

<u>STAAH</u>

If you need help with the STAAH setup, you can reach out to support team on:

Phone number: +64 (0) 9 480 8184 (Oceania)

Oceania Email: support@staah.com

India Email: indiasupport@staah.com

<u>Airbnb</u>

If you have any other questions regarding Airbnb, you can browse the Airbnb Help

Center or contact the Airbnb's Customer Experience team at

www.airbnb.com/contact